COMBO PRICES AND SPECIFICATIONS

Combo

12

2018.5 models. Prices effective 1 January 2018

 (\mathbf{z})

COMBO PRICES

		Fuel economy (litres/100km)#							
					Extra-		CO ₂		
		Minimum	Payload	Urban	urban	Combined	emissions	RRP inc.	
Trim	Engine	Mass (kg)*	(kg)*	driving	driving	figure	(g/km)#	VAT & VRT €	
PANEL VAN									
2000 L1 H1	1.3CDTi (95PS)	1365	740	6.5	4.2	5.0	133	16,285	
2000 L1 H1	1.6CDTi (105PS)	1395	768	6.3	4.4	5.1	134	18,210	
2300 L1 H1	1.3CDTi (95PS)	1395	990	6.5	4.2	5.0	133	16,585	
2300 L1 H1	1.6CDTi (105PS)	1465	1018	6.5	4.4	5.2	135	18,510	
2000 L1 H2	1.6CDTi (105PS) Start/Stop	1445	740	5.3	4.7	4.9	131	19,705	
2300 L1 H2	1.6CDTi (105PS) Start/Stop	1475	1018	5.3	4.7	4.9	131	20,005	
2300 L2 H1	1.3CDTi (95PS)	1460	990	6.6	4.3	5.1	136	17,635	
2300 L2 H1	1.6CDTi (105PS)	1505	1018	6.5	4.4	5.2	135	19,010	
2300 L2 H2	1.6CDTi (105PS) Start/Stop	1535	1018	5.6	4.7	5.0	133	20,505	
SPORTIVE PANEL VA	Ν								
2000 L1 H1	1.3CDTi (95PS)	1365	695	6.5	4.2	5.0	133	17,535	
2000 L1 H1	1.6CDTi (105PS) Start/Stop	1395	723	5.3	4.1	4.5	120	19,955	
2300 L1 H1	1.3CDTi (95PS)	1395	945	6.5	4.2	5.0	133	17,835	
2300 L1 H1	1.6CDTi (105PS) Start/Stop	1465	973	5.3	4.2	4.6	121	20,255	
2000 L1 H2	1.6CDTi (105PS) Start/Stop	1445	695	5.3	4.7	4.9	131	20,955	
2300 L1 H2	1.6CDTi (105PS) Start/Stop	1475	973	5.3	4.7	4.9	131	21,255	
2300 L2 H1	1.3CDTi (95PS)	1460	960	6.6	4.3	5.1	136	18,885	
2300 L2 H1	1.6CDTi (105PS) Start/Stop	1505	988	5.3	4.2	4.6	121	20,755	
GLAZED CREW VAN									
2300 L1 H1	1.3CDTi (95PS)	1485	764	6.6	4.3	5.1	136	20,420	
2300 L2 H1	1.3CDTi (95PS)	1505	764	6.6	4.3	5.1	136	21,920	
2300 L2 H1	1.6CDTi (105PS) Start/Stop	1600	764	5.3	4.4	4.7	125	23,740	

The above is for information purposes only as our products are continually updated and changes may be made to the specifications at any time. If you require any specific feature, you must consult your authorised Opel Dealer who is regularly updated with any change in specification. Specifications are subject to change without notice.

RRP does not include recommended delivery charge of €700. This price includes the recommended cost of PDI, number plates and delivery to an Opel Dealer. The recommended delivery charge does not include fuel supplied by the dealer, Motor insurance or any other goods or services supplied by agreement between the Dealer and the customer.

Prices effective 1 January 2018. Prices subject to alteration or change without notice or obligation.

* = Minimum Mass ('Mass in running order' on Certificate of Conformity and 'Mass in Service' on V5C form) is defined according to European Type Approval and include all fluids, tools, 90% fuel load and driver (75kg). It is minimum mass for this variant and does not consider local specification/trim or deletable options. Weights are also subject to manufacturing tolerances (EU Legislation allows 5% tolerance). Payload figures do not allow for the weight of the driver, or any passenger's, which should therefore be deducted from the figures shown.

= Fuel consumption information is official government environmental data, tested in accordance with the relevant EU directive. Official EU-regulated test data is provided for comparison purposes and actual performance will depend on driving style, road conditions and other non-technical factors.

SAFETY				RRP inc VR	:. Taxes T @
JAFLII		Combo	Sportive	0%	13.3%
Airbags: • Driver's dual-stage airbag		•	•		
Front passenger's airbag with deactivation switch	Option code: AK5	0	0	€224	€254
Front passenger's airbag with deactivation switch Oriver and front passenger's side-impact airbags	Option code: AJ7	0	0	€305	€346
 Seating: Height-adjustable head restraints 		•	•		
Active safety head restraints – Front seats only.	Option code: AJF	0	0	€52	€59
 Seatbelts: Inertia-reel lap and diagonal seatbelts Height-adjustable front seatbelts Seatbelt pretensioner system – Pretensioners tighten the seatbelt in the event of an accident limiting forward movement. Front seatbelt force limiters – Reduces potential upper body injuries during a frontal impact. Seatbelt unfastened audible warning and warning light Body: Laminated windscreen Side-impact protection beams Reinforced passenger safety cell Fuel tank located ahead of rear axle 		•	•		
Stability:					
Electronic Stability Programme–plus (ESP–plus) with traction control – Works in conjunction with the vehicle's electronic braking and engine systems to keep the vehicle stable in many different situations. ESP monitors a variety of inputs to determine when the vehicle starts to lose traction, it can then immediately respond by varying the brake pressure between up to three wheels and adjust the engine output to help correct the loss of traction and improve stability.		•	•		
Drag torque control – Helps maintain stability when suddenly lifting off the accelerator.					
 Braking: Four-channel Anti-lock Braking System (ABS) – Prevents the vehicle's wheels from locking up under heavy braking by momentarily reducing brake pressure at the appropriate wheel, ensuring that you can maintain control of the steering. Emergency brake assist – When emergency braking is detected the vehicle automatically applies the maximum possible braking assistance. Electronic brakeforce distribution – Automatically apportions the optimum braking force to each wheel. Hill start assist – Briefly maintains rear brake pressure to stop the vehicle rolling back on an incline. 		•	•		
Fire protection system:					
• Fire protection system • Fuel cut-off			•		

SECURITY

Features:					
Electronic engine deadlock immobiliser Steering column lock Electronic theft protection for audio equipment		•	•		
• 'Key left in ignition' audible warning • Lockable glovebox • Lockable fuel filler cap					
Remote control door locking (doors, tailgate and fuel flap): • Remote control door locking • Folding key with integral remote • Door deadlocks		•	•		
Alarm pre-installation kit – Accessory alarm available at extra cost.	Option code: TJD	0	0	€62	€70
• Third key	Option code: KTN	0	0	€77	€87
Third key with remote control – Panel Vans only.	Option code: Z1V	0	0	€103	€116

 \bullet = Standard equipment. O = Optional at extra cost.

COMFORT AND SEATING

COMFORT AND SEATING				VRT @	
COMILORI AND SEATING		Combo	Sportive	0%	13.3%
Comfort:					
• Steering column adjustable for reach and rake • Floor-mounted handbrake lever • Cube cloth seat trim • Height-adjustable front seatbelts		•			
Seating:					
Reach Backrest recline					
• Driver's seat height adjuster • Armrest • Lumbar support – Not available with vinyl seat trim.	Option code: DCW	0		€103	€116
• Front passenger's seat with under cushion storage compartment – Panel Van only. Not available with vinyl seat trim.	Option code: BA8	0	0	€32	€36
Rear seating – Crew Van:					
• Three passenger rear seat • 'Fold and tumble' facility • 60/40 split seat back and cushion		•			
Vinyl seat trim:					
• Black vinyl seat trim – Base models only. Not available with driver's seat height adjuster or front passenger's seat with		0		€52	
under cushion storage compartment.	Option code: TAiB				

INTERIOR CONVENIENCE

Accessory sockets:					
Facia-mounted 12-volt accessory socket		•	-		
Interior:					
Storage compartment on driver's side facia Illuminated glovebox with lid Door storage pockets					
• Dipping rear-view mirror – When glazed bulkhead and glazed rear doors / tailgate are specified.		•			
Twin sunvisors, front passenger's with vanity mirror Oriver and front passenger's tiltable assist handles					
Two coat hooks Door armrests					
Overhead shelf – Standard on H2 and Crew Van models.	Option code: VVM	0	•	€30	
• Rear side panel storage (fully trimmed L1, part trimmed L2) and 12-volt accessory socket – Crew Van models.		•			
Lighting:]	
Centre fade up/fade down courtesy light Illuminated load area		•	•		
Load Compartment Pack:		0		€153	
• Overhead shelf • PVC load floor covering • 12-volt accessory socket in load area • Removable load area courtesy light – Panel Van only.	Option code: LPVX	0		£155	
Smoker Pack:		0		€67	€76
• Removable ashtray • Illuminated cigar lighter	Option code: DT4	0		=0/	€/0

DRIVER ASSISTANCE

Multi-function trip computer: • Overall distance • Trip distance • Average fuel consumption • Instantaneous fuel consumption • Vehicle range based on remaining fuel		•	•		
• Distance and average speed since last reset Windscreen wipers: • Two-speed windscreen wipers • Variable intermittent wipe • Electric screenwash		•	•		
Parking assistance: • Rear parking distance sensors • Audible warning • Distance warning graphic shown in driver information display	Option code: UD7	0	0	€305	€346
Cruise control	Option code: K34	0	0	€153	€173

• = Standard equipment. O = Optional at extra cost.

RRP inc. Taxes

DRIVER INFORMATION				RRP inc. Taxes VRT @	
		Combo	Sportive	0%	13.3%
Instrumentation:					
Speedometer Rev counter Trip odometer Fuel gauge with low fuel warning light Coolant temperature warning light					
ECO features:					
 Shift-up indicator – Indicates when to change gear for optimum fuel economy. 					
Driver information display:					
Monochrome display located in instrument cluster Odometer Service-due indicator		•			
Central facia display:					
• Audio information • Digital clock with automatic RDS time adjustment • Outside air temperature with ice warning function		•			
Additional features and location dependent on infotainment unit (see Infotainment for details)					
Warning indicators:					
• Low oil level, low brake fluid, brake pad wear, battery, seatbelt reminder, airbag failure / deactivation, charging system and		•			
emission control system failure					
Driver Pack:					
• CD/MP3 CD player / stereo radio / Bluetooth® connectivity for compatible mobile phones / aux-in socket / USB connectivity / AM/FM stereo					
radio with 24 station presets / RDS with Traffic Programme / steering wheel mounted audio controls • Leather-covered steering wheel		0	0	€558	€633
• Leather-covered gear knob • Pre-installation for TomTom navigation system – Excludes sat nav / cradle. Accessory sat nav and bespoke					
cradle combination available at extra cost.	Option code: LPW1				

INFOTAINMENT

CD player / stereo radio:					
Onboard features: • CD player • AM/FM stereo radio with 24-station presets • RDS with Traffic Programme • Four speakers		•	•		
20 watts per channel output					
CD 50 multimedia:					
Onboard features: • CD/MP3 CD player • AM/FM stereo radio with 24-station presets • RDS with Traffic Programme • Four speakers					
20 watts per channel output • Steering wheel mounted audio controls		0	0	€450	€511
Media connections: • USB connection • Aux-in socket					
Mobile phone portal: • Bluetooth [®] connectivity • Vehicle microphone	Option code: UGi				
Additional features:					
Flexible roof-mounted aerial		-			

• = Standard equipment. O = Optional at extra cost.

Four-speed fan Illuminated controls Four adjustable facia vents Windscreen demist vents Side window demist vents			VR	Т@	
TRAITING AND VENTILATION		Combo	Sportive	0%	13.3%
Air blend heater:					
• Four-speed fan • Illuminated controls • Four adjustable facia vents • Windscreen demist vents • Side window demist vents		–			
Air conditioning:	Option code: C60			€861	€977
• Air recirculation facility • Cabin particulate filter – Removes dust, airborne particles and pollen. • Illuminated controls	•			6001	£9//
Electronic climate control:					
• Incorporating air conditioning • Single-zone control • Six-speed fan • Advanced predictive logic control system using sun sensor				€1008	€1144
• Cabin particulate filter • LCD temperature display • Automatic air direction and fan speed with manual override • Illuminated controls				£1000	E1144
• Pollen filter – Mandates electrically adjustable / heated door mirrors with exterior temperature sensor at extra cost.	Option code: C68				

SIDE ACCESS

Nearside access:				
Nearside sliding side-access door Unglazed		0	•	€356
– Standard on L2 H1 models.	Option code: BSK			
Offside access:				
Offside sliding side-access door Unglazed			0	€356
– Standard on L2 H1 models.	Option code: BSJ			
Nearside and offside access:				
Side-access doors:				
Nearside sliding side-access door Unglazed		0		€712
Offside sliding side-access door Unglazed				
– Standard on L2 and Crew Van models.	Option code: BSK / BSJ			
Side-access panel / doors with fixed windows:				
 Glazed nearside sliding side-access door 		0	0	€812
 Glazed offside sliding side-access panel / door 	Option code: BSA / BSA			
Side-access doors with sliding windows:				
 Sliding windows to nearside sliding side-access door 				
 Sliding window to offside sliding side-access door 		-		
– Glazed Crew Van only.				

REAR ACCESS

Rear doors:]	
• Asymmetric rear doors • Unglazed • 90°/180° opening – Not available on Glazed Crew Van models.		-	•		
• Asymmetric rear doors • Glazed • 90°/180° opening • Heated windows • Wash/wipe facility			<u> </u>	625.4	6200
- Only available when bulkhead with window is specified.	Option code: J1X	0	0	€254	€288
Tailgate:					
Glazed Heated window Wash/wipe facility			<u> </u>	€204	€231
– H1 models only.			0	€204	2231
– Only available when bulkhead with window is specified. Standard on Glazed Crew Van.	Option code: JIU				

 \bullet = Standard equipment. \bigcirc = Optional at extra cost. \blacktriangle = Please refer to ordering guide.

Please note: The air conditioning in vehicles with N1 type approval relies upon fluorinated greenhouse gases (R134a) for its functioning. The front system contains a quantity of overall 580g of R 134a, which corresponds to a CO₂ equivalent of 0.83 tons. The front and rear system contains a quantity of overall 580g of R 134a, which corresponds to a CO₂ equivalent of 1.27 tons. The global warming potential amounts to 1430. Information acc. to R (EU) No. 517/2014.

RRP inc. Taxes

LOAD RESTRAINT / PROTECTION			RRP inc. Tax VRT @		т@
		Combo	Sportive	0%	13.3%
Load anchorage:		•			
• Load restraint lashing eyes – Panel Van -6, Crew Van -4.					
Bulkhead:					
• Full-height steel bulkhead – Soundproofed on Sportive models. Not available on Crew Van models.		•			
• Full-height steel bulkhead with window – Only available when glazed rear doors / tailgate are specified.		0		652	
Not available on Crew Van models.	Option code: AX9	0	0	€52	
Protective ladder frame behind driver – Base Panel Van only. In lieu of full-height steel bulkhead.				NI	
Only available when Load Compartment Pack is specified.		N/C		No-cost	
• Full-width ladder frame bulkhead behind second-row seats – Crew Vans only.		N/C	N/C	No-	cost
PVC load floor covering – Not available on Crew Van models.	Option code: VT9	0		€50	
Carpeted load floor covering – Crew Van models.		•			
Internal ladder storage bars – Panel Van only. Not available with Load Compartment Pack or rear roof flap.	Option code: S0W	0	0	€229	

EXTERIOR CONVENIENCE / STYLING

Body side-protection mouldings		•	•		
Body colour door mirrors and bumpers			•		
Windows:					
Electrically operated front windows Tinted windows		•			
Door mirrors:					
Foldable door mirrors Wide-angle mirror on driver's side		•			
Electrically adjustable / heated door mirrors	Option code: DL8	0	0	€103	€116
Electrically adjustable / heated door mirrors Exterior temperature sensor	Option code: UGM	0	0	€153	€172
Winter Pack: • Headlight washers • Front fog lights • Exterior temperature sensor • Electrically adjustable / heated door mirrors	Option code: LPW0		0	€356	€404
Roof rails – H1 Panel Van models only. Not available when the rear roof flap is specified.	Option code: E2R	0	0	€179	
Rear roof flap – L1 H1 Panel Van models only. Only available when Load Compartment Pack is specified. Not available when roof rails or glazed tailgate options are specified.	Option code: AD3	0	0	€558	

EXTERIOR LIGHTING

Standard lighting:					
• Halogen headlights • Daytime running lights • Lights–on audible warning • Electric headlight beam levelling • Reversing light		•	•		
Hazard warning lights Rear fog light High-level LED centre brake light Side-repeat indicators					
Front fog lights Option co	de: T3U	0	Ó	€137	€155

• = Standard equipment. \bigcirc = Optional at extra cost. N/C = No-cost option.

EXTERIOR COLOU	JRS		Combo	Sportive	RRP inc VR1 0%	
	Polar White (5PU) • Solid paint	Deep Blue (4DU) • Solid paint	•	•		
	Tomato Red (G6Z) • Brilliant paint		0	N/C	€155	€175
	Magnetic Silver (2OU) • Two-coat metallic paint	Ruby Red (4VU) • Two-coat metallic paint				
	Twilight Blue (GTG) • Two-coat metallic paint	Marine Blue (4EU) • Two-coat metallic paint	0	N/C	€600	€681
	Midnight Black (3AU) • Two-coat metallic paint	Pepperdust (GJM) • Two-coat metallic paint				

• = Standard equipment. O = Optional at extra cost. N/C = No-cost option.

The colours reproduced may vary slightly from the actual paint colour. As a result they should be used as a guide only. Your Opel Dealer has a comprehensive display of our paint samples.

WHEELS AND TYRES		Combo	Sportive		c. Taxes T @ 13.3%
 15-inch steel wheels with centre covers – 2000 models. 185/65 R 15 tyres Tyre inflation kit 		•	Sportive	0%	13.3%
 15-inch steel wheels with full-diameter wheel trims – 2000 models. 185/65 R 15 tyres Tyre inflation kit 			•		
 16-inch steel wheels with centre covers – 2300 models. 195/65 R 16 tyres Tyre inflation kit 		•			
 16-inch steel wheels with full-diameter wheel trims – 2300 models. 195/60 R 16 tyres Tyre inflation kit 			•		
 16-inch alloy wheels 195/60 R 16 tyres Tyre inflation kit Locking wheel bolts 	Option code: NWQ		0	€608	€690
Winter tyres – Goodyear Ultragrip-7: • 195/65 R 15 – 2000 models. • 195/60 R 16 – 2300 models.	Option code: PHM	0	0	€275	€312
Full-size spare wheel in lieu of tyre inflation kit	Option code: QQ5	N/C	N/C	No	cost

• = Standard equipment. O = Optional at extra cost. N/C = No-cost option.

MECHANICAL					c. Taxes T @
MECHANICAL		Combo	Sportive	0%	13.3%
Standard features:					
Front-wheel drive • Transverse engine / gearbox		•			
Transmissions:					
 Five-speed manual gearbox (1.3CDTi models) 		•	•		
• Six-speed manual gearbox (1.6CDTi models)					
Steering:					
Hydraulic power-assisted rack and pinion system Energy-absorbing steering column					
Turning circle: Kerb-to-kerb					
L1 11.3m (36.7ft.)					
L2 12.5m (41.0ft.)					
Brakes:					
Front ventilated disc brakes:					
• 284mm diameter (1.3CDTi / 1.6CDTi / 2000 models)					
• 305mm diameter (2300 models)		-	· · ·		
Rear self-adjusting drum brakes:					
• 228mm diameter					
Fuel tank:		•			
60 litres (13.2 gallons) capacity		–			
Electrical:					
Maintenance-free battery:					
• 63Ah (1.3CDTi) • 72Ah (1.6CDTi)					
Alternator:		-	· · ·		
• 105A (1.3CDTi) • 100A (1.6CDTi)					
120A – Models with air conditioning.					
Uprated alternator	Option code: KX3	0	0	€103	€116
Front suspension:		•			
Independent lightweight MacPherson struts Coil springs Telescopic gas-pressure dampers Anti-roll bar		-			
Rear suspension:					
• Independent bi-link suspension • Coil springs • Gas pressure dampers • Anti-roll bar		●			

• = Standard equipment. O = Optional at extra cost.

TYRE RATINGS

Turna alina	Fuel efficiency	Wet grip	Externe	al noise
Tyre size	group	performance	Measured (dB)	Group
185/65 R 15	C-E	A-C	68-69	(((+1)))-))
195/65 R 15	C-E	C-E	68-71	(((+1)))-)))
195/60 R 16	C-E	B-C	70-72	(((+1)))-))

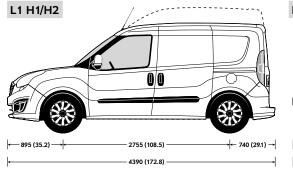
Tyre rating according to EU Regulation 1222/2009

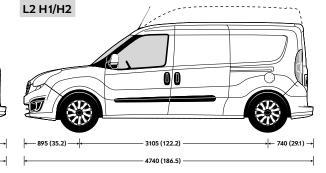
COMBO SPECIFICATIONS

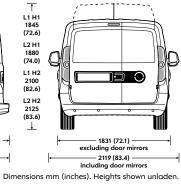
ENGINES

	1.3CDTi 95PS with or without Start/Stop	1.6CDTi 105PS with or without Start/Stop			
Fuel type	Diesel	Diesel			
Capacity	1248cc	1598cc			
Maximum power	95PS (70kW) @ 3500 – 3750rpm	105PS (77kW) @ 3500rpm			
Maximum torque	200Nm (148 lb.ft.) @ 1500rpm	300Nm (221 lb.ft.) @ 1750 – 2000rpm			
Configuration	4 cylinders, 4 valves per cylinder, double overhead camshafts				
Fuel/induction system	Variable geometry turbocharger with intercoo	Variable geometry turbocharger with intercooler. Common rail fuel injection			
Emission compliance	Euro 6				
Service interval	35,000km or two years (whicheve	er occurs sooner)			

COMBO PANEL VAN SPECIFICATIONS







	L1	L2
Maximum length	1820 (71.7)	2170 (85.4)
Maximum width	1714 (67.5)	1714 (67.5)
Width between wheel arches	1230 (48.4)	1230 (48.4)
Maximum height – H1	1305 (51.4)	1305 (51.4)
Maximum height – H2	1550 (61.0)	1550 (61.0)
LOADSPACE ACCESS MM (INCHES) - PANEL	VAN	
	L1	L2
Side door aperture height	L1 1175 (46.2)	L2 1175 (46.2)
Side door aperture height Side door aperture width		
	1175 (46.2)	1175 (46.2)
Side door aperture width	1175 (46.2) 700 (27.5)	1175 (46.2) 700 (27.5)
Side door aperture width Rear door aperture height – H1	1175 (46.2) 700 (27.5) 1250 (49.2)	1175 (46.2) 700 (27.5) 1250 (49.2)

PLATED WEIGHTS AND TOWING DATA KG – PANEL VAN

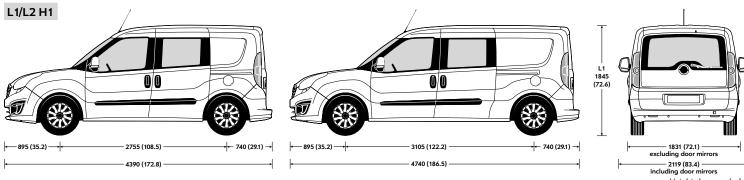
		Gross Vehicle	Plated	weights	Towing	weights	Plated Gross Combination
Model		Weights (GVW)	Front axle	Rear axle	Braked	Unbraked	Weights (GCW)
L1 H1 Panel Van	2000 1.3CDTi	2040	1090	1140	1000	500	3040
	2000 1.6CDTi	2098	1090	1140	1300	500	3398
	2300 1.3CDTi	2320	1090	1450	1000	500	3320
	2300 1.6CDTi	2418	1200	1450	1300	500	3500
L2 H1 Panel Van	2300 1.3CDTi	2385	1120	1450	1000	500	3385
	2300 1.6CDTi	2458	1200	1450	1300	500	3500
L1 H2 Panel Van	2000 1.6CDTi	2120	1090	1140	1300	500	3420
	2300 1.6CDTi	2428	1200	1450	1300	500	3500
L2 H2 Panel Van	2300 1.6CDTi	2488	1200	1450	1300	500	3500

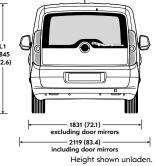
Gross plated weights (including axle weights) quoted on the vehicle plate are to UK plated weight specification and must never be exceeded. For further information please see Glossary of Terms.

LOADSPACE VOLUMES CU.M (CU.FT.) – PANEL VAN

	L1	L2
H1 Panel Van	3.4 (121)	4.2 (148)
H2 Panel Van	4.0 (141)	5.0 (177)

COMBO CREW VAN SPECIFICATIONS





LOADSPACE DIMENSIONS MM (INCHES) - CREW VAN	1	
	L1	L2
Maximum length – with seats up	991 (39.0)	1341 (52.8)
Maximum length – with seats down	1400 (55.1)	1750 (68.9)
Maximum width	1714 (67.5)	1714 (67.5)
Width between wheel arches	1230 (48.4)	1230 (48.4)
Maximum height	1305 (51.4)	1305 (51.4)
LOADSPACE ACCESS MM (INCHES) – CREW VAN		
	L1	L2
Side door aperture height	1175 (46.2)	1175 (46.2)
Side door aperture width	700 (27.5)	700 (27.5)
Rear door aperture height	1250 (49.2)	1250 (49.2)
Rear door aperture width	1231 (48.5)	1231 (48.5)
Loading height (unladen)	545 (21.4)	545 (21.4)

LOADSPACE VOLUMES CU.M (CU.FT.) - CREW VAN

	L1 H1	L2 H1
Crew Van – with seats up (to top of seats)	0.8 (28.2)	1.0 (35.3)
Crew Van – with seats up (to roof)	1.4 (49.4)	1.9 (67.1)

			Plated weights		Towing weights		Plated Gross
Model		Gross Vehicle Weights (GVW)	Front axle	Rear axle	Braked	Unbraked	Combination Weights (GCW)
L1 H1 Crew Van	2300 1.3CDTi	2234	1090	1310	1000	500	3234
L2 H1 Crew Van	2300 1.3CDTi	2254	1120	1310	1000	500	3254
	2300 1.6CDTi	2349	1200	1310	1300	500	3500

Gross plated weights (including axle weights) quoted on the vehicle plate are to UK plated weight specification and must never be exceeded. For further information please see Glossary of Terms.